8,8m Day Cruiser







PRELIMINARY SHORT SPECS:

Length: 8.80m - 29ft

Back Platform: 0.80m - 2.6ft

Width: 2.90m - 9.51ft

Draft at full load: 0.52m - 1,70ft

Draft light ship: 0.40m - 1,31ft

Displ. Weight: 2.6 tons (variable according to engines)

Made: GRP Composite

Propulsion: Diesel, Electric or Hybrid

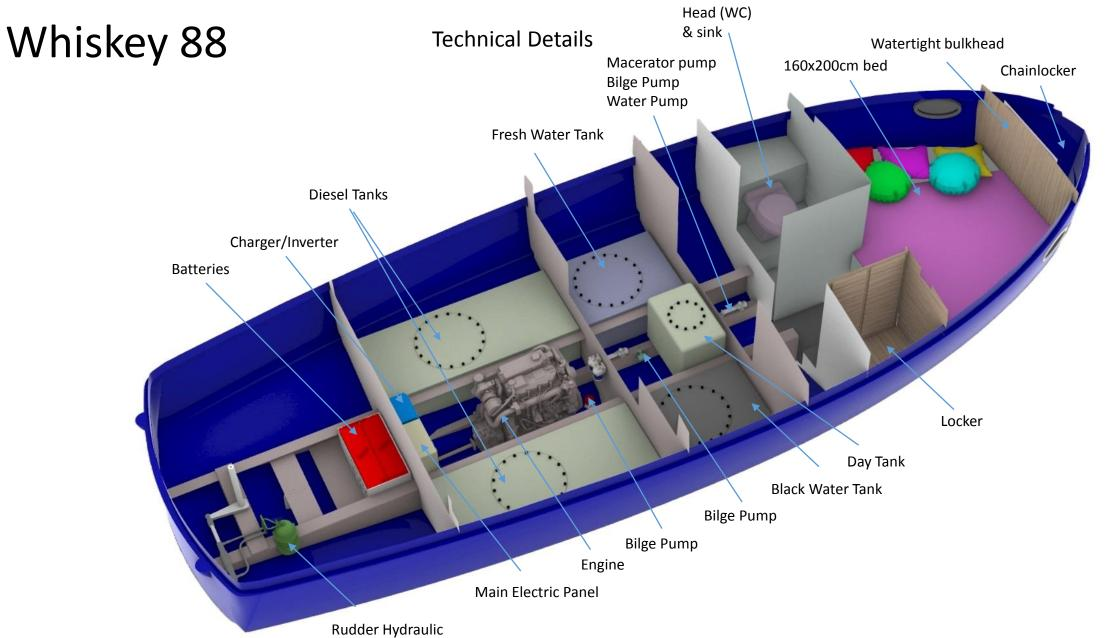
Cruising Speed: 6 – 8kn (acc. to motorization)

Maximum Speed: 10-12kn according to motorization

Class: CE certified Category C 9 people, coastal waters

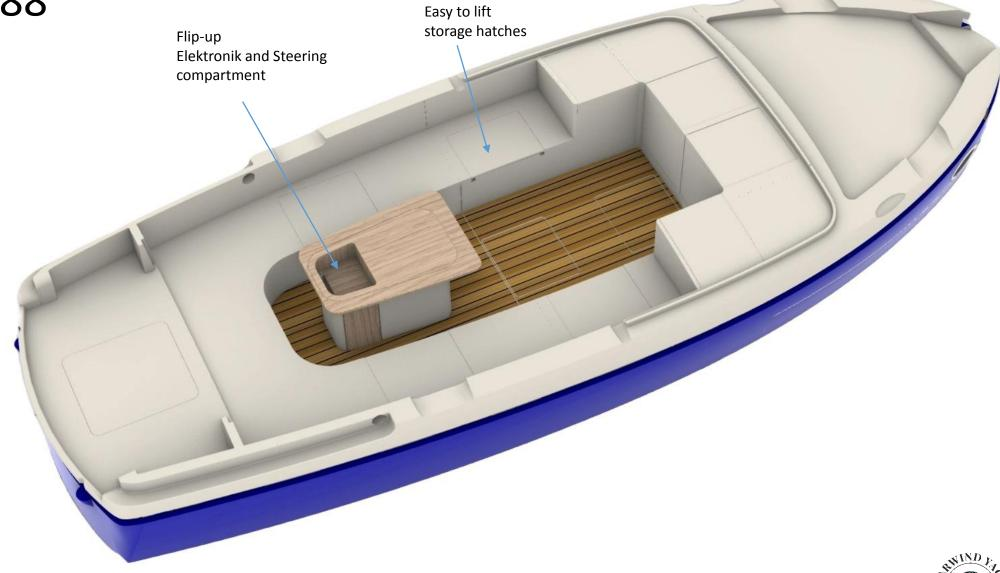
Design: Dr. Orhan Çelikkol







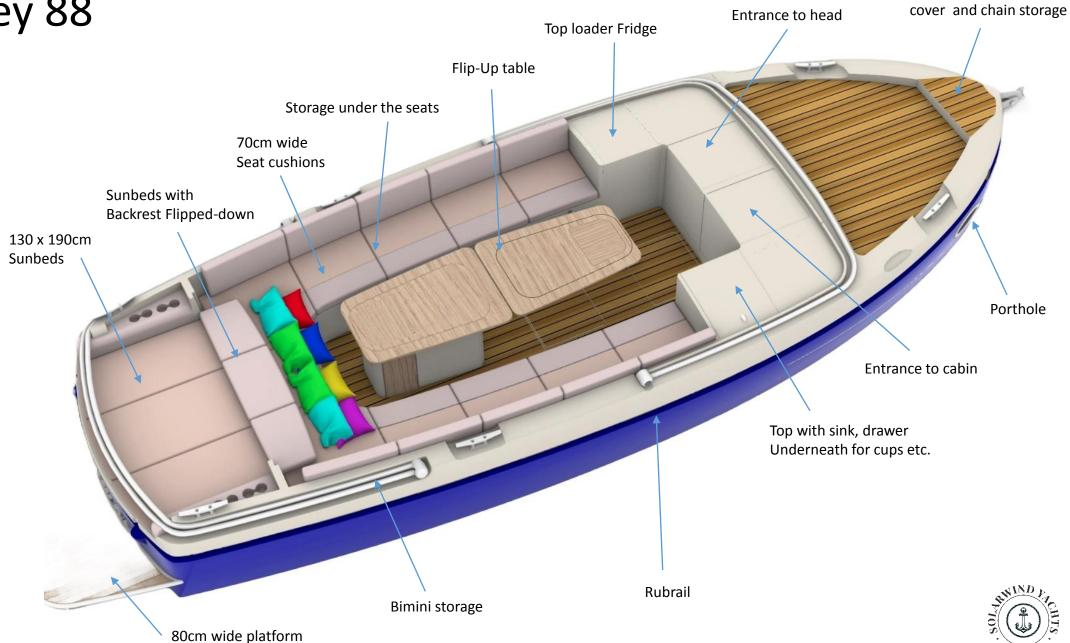






Flip - Up Helm Station could be flipped down when dining





Anchor & windlass







Optional Variations for Bimini



Optional Variations for Bimini



Partially Closed Bimini





"What kind of boat should we buy?"

Everyone who imagines a dream boat has this question...

That is exactly what we want to introduce to you here; the best choice boat for your purpose, which is also stylish, extremely durable in terms of material structure, light and practical and equipped with the essential needs and comforts of a comparatively much larger boat.

Our boats are made using epoxy resin/PVC/glass/vacuum and infusion processes and are significantly lighter in weight compared to polyester laminated boats.

Thanks to the special epoxy Bio-Resins used, we do not have any osmosis problems or other structural fatigue issues with our hulls. Epoxy resin laminates are, so to speak, "indestructible" due to their strength.

The lighter weight compared to polyester laminated boats is of course also reflected in the fuel/battery consumption.

After 35 years of experience in Mega Yachts and Big Boat building, we are proud to have developed this brand new Day Cruiser/One Nighter family boat 'Whiskey 88' and to now be able to introduce it to the global market.

The 'Whiskey Series' will set the example of the pinnacle of this style of watercraft, in terms of price- quality and performance ratio.

